



EXPRESS YOUR PERSONAL STYLE

Your home is the ultimate expression of your personal style. From subtle nuances to statement-making details, you've got a signature look that's all your own, and Decorá can bring it to life. We produce the very best in premium cabinetry for the kitchen, bath and other rooms of your home. With roots established in one of the nation's earliest fine furniture building capitals, our heritage in craftsmanship runs deep. Our Midwestern sensibilities are apparent in the sturdiness of our construction and the exceptional quality of our finish. With a selection of door styles ranging from contemporary to traditional, an unparalleled palette of stains and custom paints, a large assortment of luxury storage solutions and a multitude of custom capabilities, you and your Decorá designer have all that's needed to dream up a design that embodies your unique style.



DOOR STYLES

FULL OVERLAY



Airedale $\mathbf{00000000}$



Altmann $\mathbf{00000000}$



Artisan* $\mathbf{0000000}$



Artisan* 5-Piece Drawer Front Option $\mathbf{\Phi}\mathbf{\Theta}\mathbf{\Phi}\mathbf{\Phi}\mathbf{\Theta}\mathbf{\Theta}\mathbf{\Phi}$



Atwater* $\mathbf{00000000}$



Atwater* Slab Drawer Front Option $\Phi\Theta\Phi\Phi\Phi\Theta\Phi\Phi$



Avignon* $\Theta \emptyset$



Available In:

Alder Cherry

MDF

Maple Maple

0 Oak

Q Quartersawn Oak

Rustic Alder

Walnut

Avignon* Slab Drawer Front Option



Braydon Manor $\mathbf{A}\mathbf{G}\mathbf{W}\mathbf{O}\mathbf{O}\mathbf{B}\mathbf{W}$



Cambridge* **0000000**



Cambridge* Slab Drawer Front Option $\mathbf{00000000}$



Daladier $\Theta\Theta\Theta\Theta\Theta\Theta\Theta$



Daladier Slab Drawer Front Option $\mathbf{00000000}$



Davenport $\Theta \Phi \Phi$



Della $\mathbf{00000000}$



Galleria $\Theta\Theta\Theta\Theta\Theta\Theta\Theta$



Girard 0000000



Harmony* **40000000**



Harmony*
Slab Drawer Front Option $\Theta\Theta\Theta\Theta\Theta\Theta\Theta$



Haskins* $\Theta\Theta\Theta\Theta\Theta\Theta\Theta$



Haskins* Slab Drawer Front Option $\Theta\Theta\Theta\Theta\Theta\Theta\Theta$



Hawthorne $\mathbf{00000000}$



Hawthorne Slab Drawer Front Option $\Theta\Theta\Theta\Theta\Theta\Theta\Theta$



Huchenson* $\mathbf{0000000}$

DOOR STYLES

FULL OVERLAY



Huchenson*
5-Piece Drawer Front Option **4900000**



Lexington* **ឲ**ወወ





Leyden **G**ØØ



Marquis*



Maxwell* **000000**



Maxwell*
Slab Drawer Front Option

99999



Oak

(1) Quartersawn Oak

Rustic Alder

Walnut

Available In:

A Alder

Cherry

MDF

Maple Maple

Modesto **@@@@@@**



Modesto
Slab Drawer Front Option

G@@@@@@



Plaza* **@@@@@**@







Prescott*



Prescott*
Slab Drawer Front Option



Roslyn* **ՓԹ**Փ**ወ®®**



Roslyn*
5-Piece Drawer Front Option
① ② ① ② ② ① ①



Savannah **G**Ø



Simsbury*

constructed of Medium Density Fiberboard (MDF). MDF provides a smoother finish when painted, and is more resistant to warping, expansion, and contraction.

When Maple Opaque or Painted finishes (Decorá Color Collection, Sherwin-Williams, Custom Color, or Brushed Technique) are specified, the center panels of the selected style may be



Sloan* **400000**





Tala* ��������



Tala*
Slab Drawer Front Option

① ① ① ① ① ① ①



Tobi* **@@@@@**@



DOOR STYLES

FULL OVERLAY



Treyburn*



Treyburn*
Slab Drawer Front Option

3000000



Yardley*

0000000

Slab Drawer Front Option



Yardley* ��������

3/4 OVERLAY



Kingston*
Wall Cabinet **46000000**



Madison* **4600000**0

DOOR PROFILES

STANDARD OPTIONS



INSET OPTIONS



*Style available in multiple outside profiles.

For an interactive door style and finish selection guide, visit decoracabinets.com/products

INSET DOOR STYLES


BEADED & NON-BEADED INSET*



Cambridge ++



Hawthorne +



Simsbury >



Della •



Huchenson >



Treyburn **>+ @@@@@**



Harmony ◊ **◊◊◊◊◊◊◊◊**



Modesto + **4000000**





Harmony >
Slab Drawer Front Option

4900000



Plaza >+ **@@@@@@**



Haskins >



Prescott > 4000000



Available In:

A Alder
Cherry

MDF

Maple Maple

0 Oak

(1) Quartersawn Oak

Rustic Alder

Walnut

Haskins >
Slab Drawer Front Option



Prescott >
Slab Drawer Front Option

 $\mathbf{0000000}$

All doors shown in Chantille

- * Beaded (left door) & Non-beaded (right door)
- ♦ Style available in multiple outside profiles
- + Also available with 5-piece drawer front
- Also available with slab drawer front

ALUMINUM FRAME DOORS

FRAME STYLES



AF002



AF006



AF003



AF007



AF004



AF0010




AF005




AF0011

BACK PAINTED GLASS INSERTS



FRAME FINISHES



White

Oil Rubbed Bronze





Chrome



Natural Aluminum



Arctic Gold



Stainless Steel

STANDARD GLASS INSERTS



Satin Glass* Reeded Glass



Clear Glass*



Smoked Grey

METALLIC INSERTS



Natural

Aluminum



Brushed Stainless Steel



LEATHER INSERTS

Grey Thunder


Buffalo

Antique Brown

Coal Buffalo

HIGH GLOSS PARAPAN® INSERTS






Walrus

COLOR EVOLUTION

COLOR COLLECTION PAINTS*





*Availble on Maple, MDF, Oak and Quartersawn Oak paints.









SHERWIN-WILLIAMS®

More than 2000 paint colors are available from the Sherwin-Williams® palette to enhance your Maple, MDF, Oak or Quartersawn Oak door. You are sure to find a color that is beyond ordinary! Add Black, Coffee, Espresso, Gunmetal, Pewter, Platinum or Twilight highlight. For subtle texture and maximum impact, consider Brushed Onyx, Brushed Pavestone and Brushed Saddle. Please see your designer for details and exclusions.



CUSTOM COLOR

Available on Maple, MDF, Oak and Quartersawn Oak door styles, Decorá offers the ultimate in flexibility with our Custom Color paint program. Regardless of your inspiration, we can match it! Choose to add Black, Coffee, Espresso, Gunmetal, Pewter, Platinum or Twilight highlight or layer Brushed Onyx, Brushed Pavestone or Brushed Saddle finish for maximum color interest. Please see your designer for details and exclusions.



STAIN FINISHES

ALDER & RUSTIC ALDER

Sepia



Coyote

GLAZES

Arlington



Natural Wheatfield Coffee Espresso



Bombay

Arlington Espresso

HIGHLIGHTS*

Teaberry



SPECIALTY FINISHES

Amber

Luminaire

Bourbon Noir

Espresso

Sumatra

Available on Antelope, Arlington, Bombay, Cliff, Coyote, Craggy Peak, Fennec, Fog, Gunny, Kindling, Mink, Natural, Pheasant, Sepia, Shadow, Shetland, Suede, Sumatra, Teaberry and Wheatfield.

Highlights shown on Natural.

Rousseau

Luminaire

SEMI-TRANSLUCENT FINISHES





Cabana



CHERRY



Coyote

GLAZES

Arlington



Natural Coffee



Sepia

Wheatfield Espresso



Arlington Espresso

Bombay

HIGHLIGHTS*

Teaberry



Sumatra

Available on Antelope, Arlington, Bombay, Cliff, Coyote, Craggy Peak, Fennec, Fog, Gunny, Kindling, Mink, Natural, Pheasant, Sepia, Shadow, Shetland, Suede, Sumatra, Teaberry and Wheatfield.

Highlights shown on Natural.

SEMI-TRANSLUCENT FINISHES




Cabana Angora




SPECIALTY FINISHES





Amber Luminaire



Rousseau Luminaire

STAIN FINISHES

MAPLE



GLAZES



Coffee

SEMI-TRANSLUCENT FINISHES




HIGHLIGHTS*




Available on Antelope, Bombay, Cobblestone, Coyote, Craggy Peak, Fennec, Fog, Gunny, Kindling, Natural, Pheasant, Sepia, Shadow, Shetland, Suede, Sumatra, Teaberry and Wheatfield.

Highlights shown on Natural.

Espresso Coffee



OAK & QUARTERSAWN OAK



GLAZES




Arlington Espresso

SEMI-TRANSLUCENT FINISHES





SPECIALTY FINISHES




STAIN FINISHES

WALNUT



GLAZES



Natural Coffee



Wheatfield Espresso



Arlington

HIGHLIGHTS*



SPECIALTY FINISHES

Coffee



Espresso

Highlights shown on Natural.

Available on Antelope, Arlington, Bombay, Cliff, Cobblestone, Coyote, Craggy Peak, Fennec, Fog, Gunny, Kindling, Mink, Natural, Pheasant, Sepia, Shadow, Shetland, Suede, Sumatra, Teaberry and Wheatfield.

SEMI-TRANSLUCENT FINISHES



Cabana


Angora

Mohair

Irish Crème



Amber Luminaire



Rousseau Luminaire

SEMI-TRANSLUCENT FINISHES

Unique to Decora, our semitranslucent finishes have a distinct opacity, that, when paired with wood grain, adds a rich, effortless dimension to your home. Available on Alder, Rustic Alder, Cherry, Maple, Oak, Quartersawn Oak and Walnut, the palette offers hues from soft Cabana to elegant Mohair to bold Iron Slate, each singular in its statement, or complementary to other stains and paints.



SPECIALTY FINISHES

Wood is an expressive medium, and each of our Specialty Finishes elevates its gifts. Technique and color are applied in a thoughtful, measured manner to achieve specific looks. While Bourbon Noir offers a Refined Rustic style, the Luminaire finishes refresh a classic style. Your Decora designer can guide you through the available Specialty Finishes, so you can stay true to your vision.




FINISHING TECHNIQUES

HIGHLIGHTING **OPTIONS FOR PAINTS**

Gunmetal, Pewter, Twilight, Coffee, Espresso, and Platinum Highlights are available on all Maple and MDF Painted product. Black Highlight is available on all Maple and MDF Painted product with the exception of Jet. Please see designer for details and exclusions

When Maple Painted finishes (Decorá Color Collection, Sherwin-Williams, Custom Color, or Brushed Technique) are specified, the center panels of the selected style may be constructed of Medium Density Fiberboard (MDF). MDF provides a smoother finish when painted, and is more resistant to warping, expansion, and contraction. Highlighting not available on Marquis or Della door styles.



HIGHLIGHTING OPTIONS FOR STAINS

Coffee and Espresso Highlights are applied by hand to a wide variety of stains and wood types, bringing focus to the door and drawer profile details. See your designer for style, wood type and finish availability.



BRUSHED FINISHES

Brushed Onyx, Brushed Pavestone, and Brushed Saddle: three hand-applied, luxuriously translucent finishes to layer over any Maple or MDF paint. Choose to pair them with paints in our Color Collection, the entire Sherwin-Williams palette, or any custom color under the sun, for a completely personalized look that accentuates the fine craftsmanship found in every Decorá cabinet.

Glazed and brushed examples are shown on Chantille. Brushed finishes are not available with highlighting.



CERUSE FINISHES

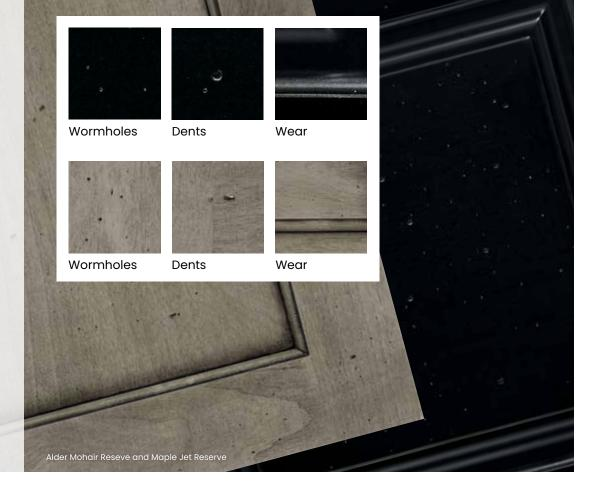
Adding depth and dimension to Oak, Quartersawn Oak and Walnut, Ceruse finishes are available in two colorways. Fresco, a gray wash, and Relic, a black wash, are available on Cliff, Gunny and Kindling stains. Ceruse finishes feature a matte sheen, similar to furniture styling.



FINISHING TECHNIQUES

RESERVE

This light distressing technique features random worm holes, tiny dents and light signs of wear to mimic the appearance of imperfections similar to those found on antiques.



Not available with Brushed Finish, Speckling, or Vintage Plus techniques. Not available on Della door style.

RESERVE PLUS

This more aggressive technique includes random rasped corners and edges, worm holes, mars, splits, gouges, small dings and dents for an authentically worn look.



Not available with Brushed Finish, Speckling, or Vintage techniques. Not available on Della door style.

VINTAGE

This subtle technique mimics finish wear that naturally develops over time, and features a continuous but light sandthrough along the sharp profiles to highlight the distinctive details of each door and drawer front. Sand-through may vary in thickness around the perimeter of a single door and throughout the kitchen.


Not available on Unfinished, Natural, Natural Coffee Highlight, Natural Espresso Highlight, Irish Créme, Jet Ember, Turquoise Rust, or Weathered Jet. Not available with the Brushed Finish, Spreckling, or Reserve Plus techniques. Not available on Della door style.



VINTAGE PLUS

This more aggressive technique features burnished sandthrough on corners and raised profiles along with sanding on sharp profiles to expose underlying wood for all species and colors in the Decorá line. Unlike Vintage, Vintage Plus is a RANDOM sand-through technique varying the number of corners and raised profiles receiving burnished sandthrough and the sanding of sharp profiles. As with normal aging, the worn edges will vary within individual doors and throughout the entire room.

Not available on Unfinished, Natural, Natural Coffee Highlight, Natural Espresso Highlight, Irish Créme, Jet Ember, Turquoise Rust, or Weathered Jet. Not available with the Brushed Finish, Spreckling, or Reserve techniques. Not available on Della door style.



FINISHING TECHNIQUES

SHEEN OPTIONS

A choice in sheen can significantly alter the appearance of a door, especially those finished with medium to dark paints and stains where matte finishes are more noticeable. We have paired a Standard Sheen (top) with our Matte Sheen (bottom) on this Modesto Cherry Mink door to illustrate the difference. Matte Sheen is available on all paints and stains - talk to your designer about the possibilities.



SPECKLING

Speckling is an artistic technique consisting of random spattering of small, black spots, that vary slightly in size. Expect these spots to be clustered or spread out across the surface of the product. The intentionally random application lends a sense of age and depth to the finish, resulting in a truly authentic, furniture-like aesthetic.

Available stains include: Amber Luminaire, Angora, Antelope, Arlington, Arlington Espresso, Bombay, Cabana, Cliff, Cobblestone, Coyote, Craggy Peak, Fennec, Fog, Gunny, Kindling, Mink, Mohair, Natural, Natural Coffee, Pheasant, Rousseau Luminaire, Sepia, Shadow, Shetland, Suede, Sumatra, Swift, Teaberry, Wheatfield, and Wheatfield Espresso. Not avaialble with Reserve, Reserve Plus, Vintage, Vintage Plus, or Brushed Finishes.







Decorá has a Limited Lifetime Warranty.

For terms and conditions, please visit: decoracabinets.com/warranty









